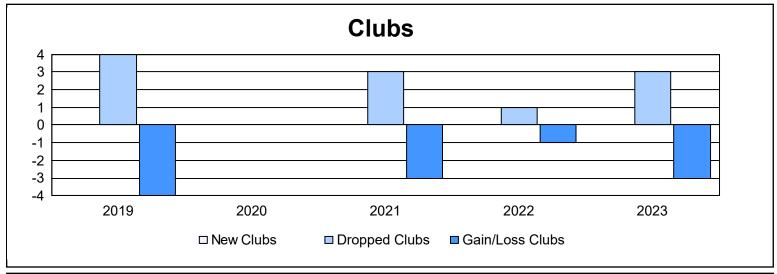
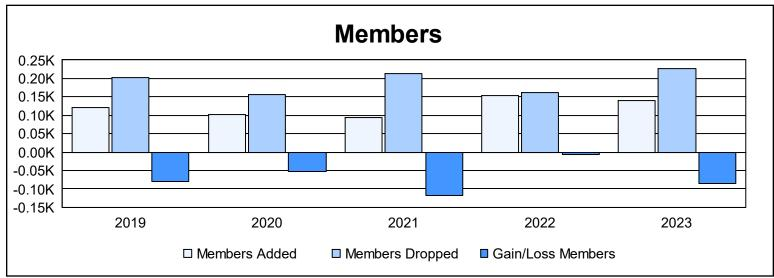
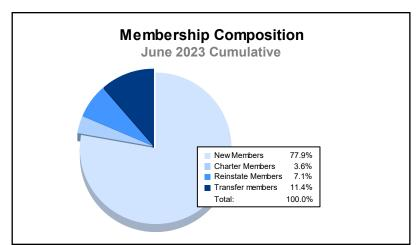
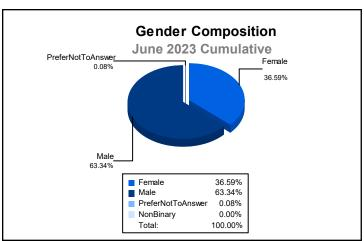
District 13 OH4 As of June 2023 Cumulative

Year	New Clubs	Dropped Clubs	Gain/ Loss Clubs	New Members	Charter Members	Reinstate Members	Transfer Members	Total Member Added	Total Members Dropped	Gain/ Loss Members
2018-2019	0	4	-4	116	0	3	3	122	203	-81
2019-2020	0	0	0	81	0	6	16	103	157	-54
2020-2021	0	3	-3	75	3	12	5	95	213	-118
2021-2022	0	1	-1	138	0	6	10	154	161	-7
2022-2023	0	3	-3	109	5	10	16	140	226	-86
Average	0	2	-2	104	2	7	10	123	192	-69









MBR0065 Page 2 of 2 9/8/2023 4:13:02PM